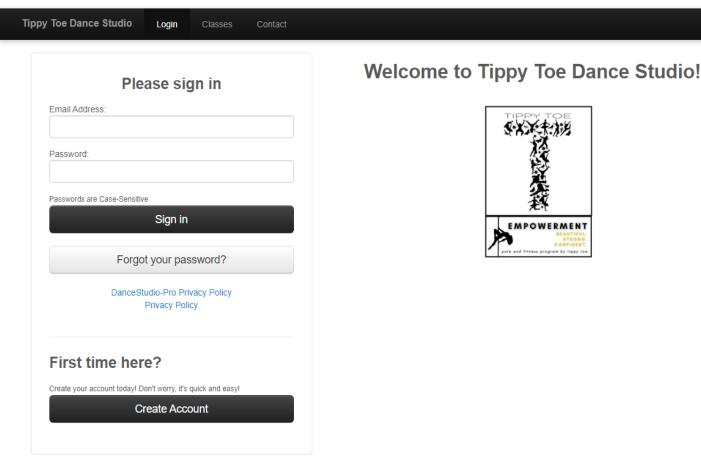
Welcome to Tippy Toe!

You can access registration by visiting https://dancestudio-pro.com/online/ttds.

*If you are a new student: select "Create Account" to enter your information and access registration

*If you are a returning student: enter your email address and password then select "Sign In"

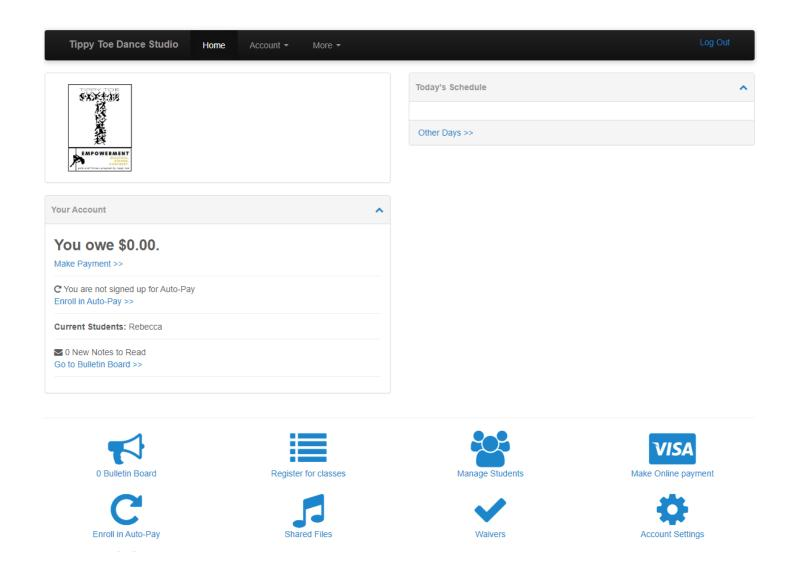
Don't know your login information? Select "Forgot your password?" or email us at contact@tippytoedancestudio.com.



Once you are logged into your account, you will be taken to the Home Page.

From the Home Page, you can access many features.

To sign up for a class, select "Register for classes".



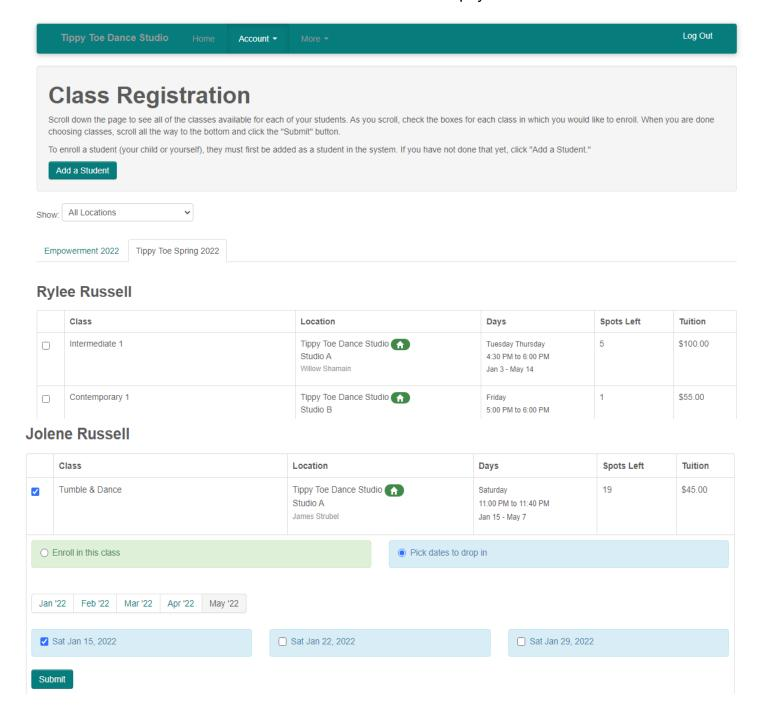
From the Class Registration page, select the current season to view current class listings.

To add a class to your registration, select the checkbox next to your desired class.

Some classes offer a pay-per-class/drop-in option (see example below).

Select "Pick dates to drop in", and choose the dates you would like to attend, or select "Enroll in this class" to attend weekly, with monthly payments.

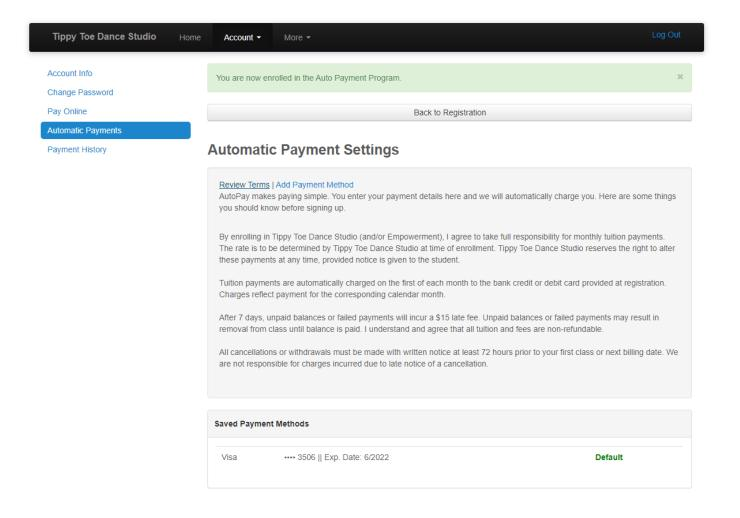
Click "Submit" to move onto payments.



All classes, excluding drop-ins, require you to enroll in Auto-Pay. *Tuition payments are automatically charged on the first of each month.*

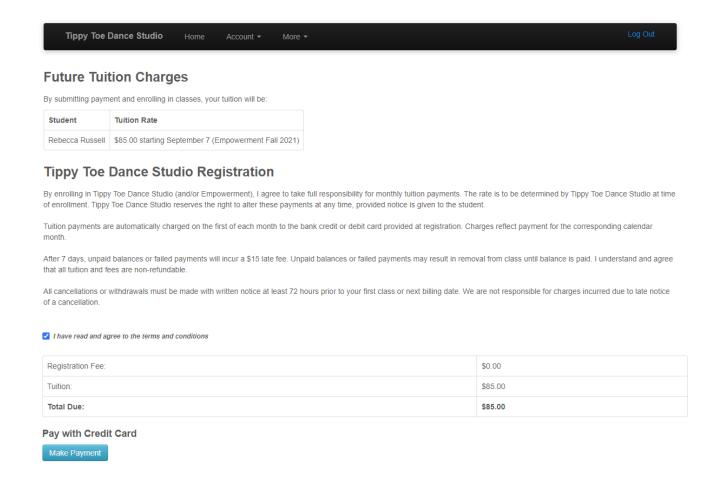
Select "Add Payment Method" and enter a valid credit or debit card.

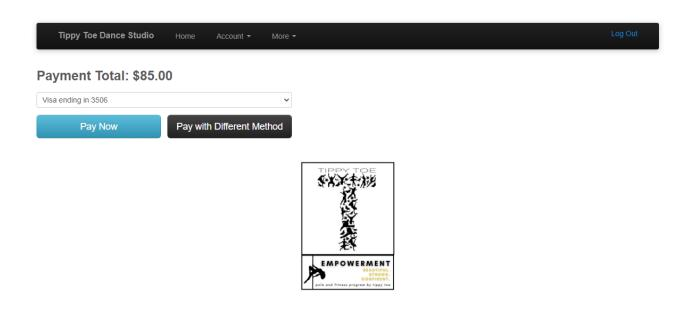
Select "Back to Registration" to finalize your enrollment.



Review your future tuition charges (for weekly classes), read & agree to the studio policy waivers, and review the total for today's payment.

This payment will reflect your first month's tuition and/or fees for drop-in classes.





Once payment has been made, your registration is complete!

From your account Home Page, you can view your enrollment status, update auto-pay methods, and view studio waivers.

If you have any questions, email us at contact@tippytoedancestudi.com.